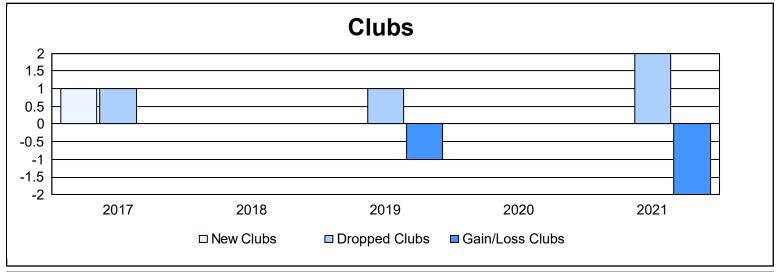
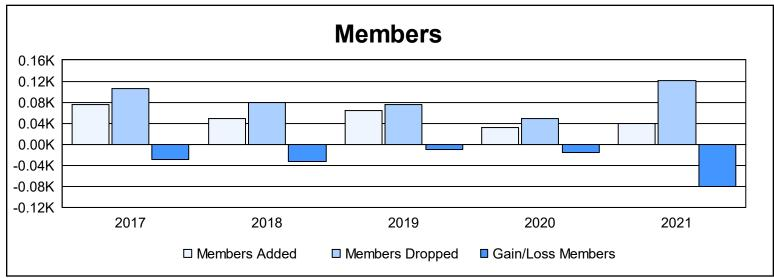
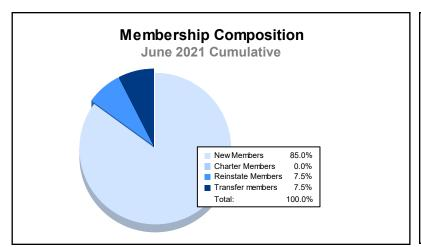
District 14 J

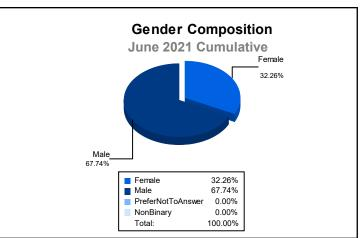
As of June 2021 Cumulative

Year	New Clubs	Dropped Clubs	Gain/ Loss Clubs	New Members	Charter Members	Reinstate Members	Transfer Members	Total Member Added	Total Members Dropped	Gain/ Loss Members
2016-2017	1	1	0	46	24	3	3	76	105	-29
2017-2018	0	0	0	43	0	1	4	48	80	-32
2018-2019	0	1	-1	59	0	4	1	64	75	-11
2019-2020	0	0	0	32	0	0	0	32	48	-16
2020-2021	0	2	-2	34	0	3	3	40	121	-81
Average	0	1	-1	43	5	2	2	52	86	-34









MBR0065 Page 2 of 2 11/15/2021 2:32:06AM